

☆

☆ ☆

 $\frac{4}{2}$

☆

☆

☆

☆

☆

☆

☆

☆

☆

☆

☆

☆

☆

☆

☆

☆

☆

☆

☆

☆

☆

☆

☆ ☆

☆

☆

☆

☆

☆

☆

☆

☆ ☆

☆

☆

☆

☆

☆

☆

☆ ☆

☆

☆ ☆

☆

☆

☆

☆

Grade – 1 Sample copy Year 2022-23 Sem-II

☆

☆

 $\stackrel{\wedge}{\sim} \stackrel{\wedge}{\sim}$

☆

☆

☆

☆ ☆

 $\stackrel{\frown}{\sim}$

☆

 \checkmark

☆

 $\stackrel{\frown}{\sim}$

 $\stackrel{\wedge}{\sim}$

☆

☆

 $\stackrel{\frown}{\sim}$

☆

☆

☆

 \bigstar

 $\overset{}{\leftarrow}$

☆

☆ ☆

☆

☆

☆

☆

☆

☆

☆

☆

☆

☆

☆

☆

☆

☆

☆

☆

☆

☆ ☆

☆

☆ ☆

☆

☆

☆

☆

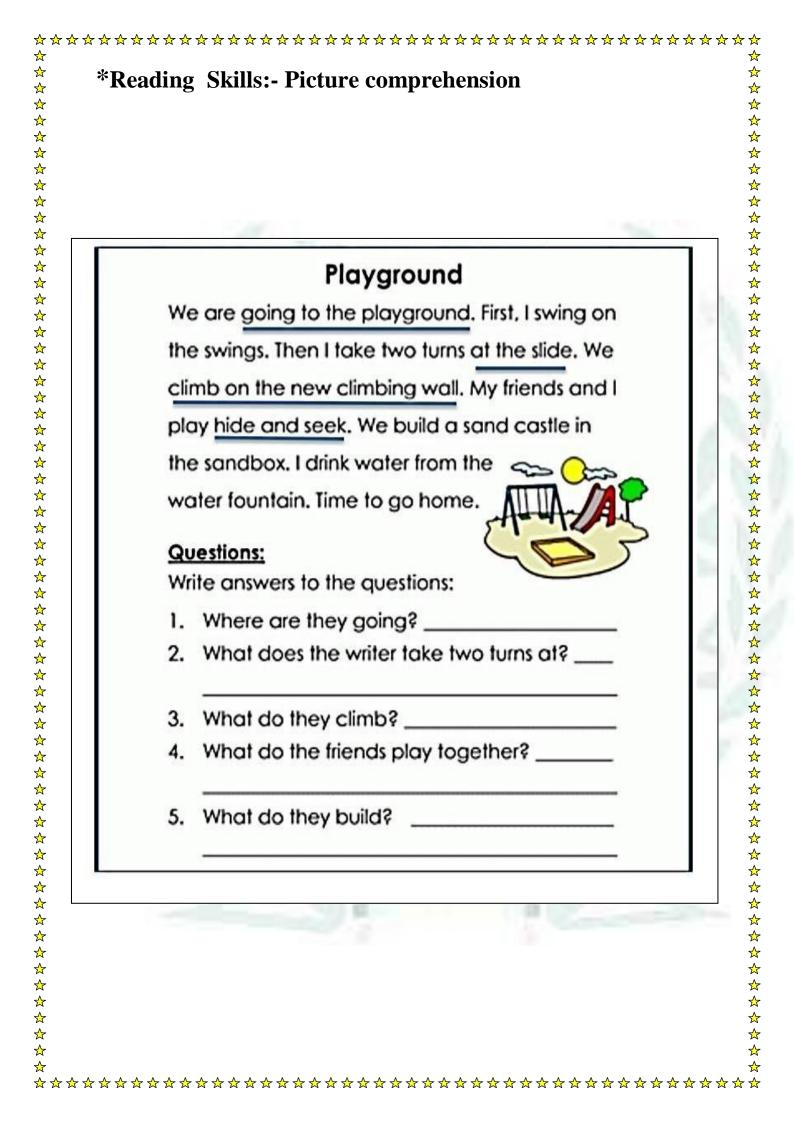
☆



U	J nit-6	
Poem :	- If I Were an Apple	
Video link : <u>https://www.youtube.com/watch?v=mgBx9b2dgaw</u>		
*New Vocabulary		
1. Apple		
2. Grew	If I Were an Apple	
3. Once		
4. Giving	If I were an apple And grew on a tree,	
5. Nice	I think I'd drop down	
6. Drop	On a nice boy like me.	
7. Tree	I wouldn't stay there	
8. Think	Giving nobody joy, I'd fall down at once	
9. Nobody	And say, "Eat me, my boy!"	
10.Down		
*Rhyming words		
1. like – bike , mike		
2. down – town , crown		
3. fall – tall , mall		
4. eat – beat, treat		
*Answer the following questions		
Q1. Where is the boy?		
A1. Under the tree.		
Q2. What does the child wants to b	ne?	
A2. The child wants to be an apple		
Q3. Which is your favorite fruit?	Charles and a street of the	
A3. Mango is my favorite fruit.		
*Activity :- Draw a fruit basket.		
2	з д шох	
. 2	B a B a - B	
6	7 8	
a And and the	VI alla alla	
	MANN WVV	

☆ ☆

☆ ☆



Video link :- <u>http://youtube.com/watch?v=SKO8UobtC3c</u>

*New Vocabulary

1. Little

☆

☆

☆

☆

☆

☆

☆

☆ ☆

☆

☆

☆

☆

☆

☆

☆

☆

☆

☆

☆

☆

☆

☆

☆

☆

☆

☆

☆

☆

☆

☆

☆

☆

☆

☆

☆

☆ ☆

☆

☆

☆

☆

☆

☆

☆

☆

☆

☆

☆

☆

☆

☆

☆

☆

☆

☆

☆

☆

☆

☆

☆

☆

☆

- 2. Bird
- 3. Ripe
- 4. Berry
- 5. Seed
- 6. Branches
- 7. Plenty
- 8. Crawling
- 9. Pluck
- 10.Perch
- 11.Beautiful

*Word meanings

- 1. Chirp Sound made by a bird
- 2. Pluck Pick out
- 3. Ripe Fully grown
- 4. Crawling Moving on hands and knees
- 5. Perch Sitting of a bird

*Answer the following questions.

- Q1. Where does the little bird see the fruit?
- A1. The little bird sees the fruit on a tree.
- Q2. What do squirrels do on the tree?
- A2. Squirrels run on the tree.
- Q3. What type of plant is born?
- A3. The little plant is born.

Our Tree

Listen and read

A little bird sees Ripe fruit on our tree And eats a tasty berry. The bird flies tall And a berry seed falls.



The rains have come Hurry! let's run. Clouds, rain and sun... Our plant is born, a little one.






The tree has fruit, Some big, some small, Let us pluck them But do not fall!

Crows perch, squirrels run, And see the monkeys Having fun!

Strong branches, With pretty swings, Our beautiful tree Has so many things.

Pranab and Smita Chakravarti





From, Name : Rina Shah Address : 202/Swati park , Chandkheda

Date : <u>25/10/20</u>

☆

☆

☆

☆

☆ ☆

☆ ☆

☆

☆ ☆ ☆ ☆ ☆

☆

☆

☆

☆

☆ ☆

☆

☆

☆

☆

☆

☆

☆

☆

☆

☆

☆

☆ ☆

☆

☆ ☆

☆

☆

☆

☆

☆ ☆

☆ ☆

☆

☆ ☆

☆

☆

☆ ☆

☆

☆

☆ ☆

☆

☆ ☆ ☆

☆ ☆

☆ ☆

To, The Principal Puna International School Ahmedabad

Subject : To grant leave for 2 days.

Respected mam,

I am student of class 1 Diamond studying in your school. I am having fever. I will not be able to attend the school. Kindly grant me leave for 2 days.

Thanking you.

Yours Faithfully. Rina

Unit	-7
Poem :- A Kite	
Video link :- <u>https://www.voutube.co</u>	om/watch?v=LZRB4B1s0CE
*New Vocabulary	
1. Blow	
2. Wish	
3. Breeze	
4. Often	
5. Could	
6. Ride	
7. Kite	
8. Way	1 2 2 2 2 2 2 2 2 2 2 2 2 2 2 2 2 2 2 2
9. Chanced	
10.Upon	
	A Kite
*Rhyming words	
	l often sit and wish that l
1. blow – flow , slow	Could be a kite up in the sky,
2. ride – side , wide	And ride upon the breeze and go Whichever way I chanced to blow.
3. kite – bite, site	whichever way'r chanced to blow.
4. way – may , say	
5. wish – fish , dish	and the second se
*Activity :- Make a beautiful kite of	your choice.
See Line	
	3 80 8

*New Vocabulary	
1. Sundari	
2. String	
3. Bobby	
4. Smiled	
5. Beautiful	
6. Wooden	
7. Animals	
8. Mouth	The second secon
9. Leaped	
10.Tugged	
*Word meanings	2
1. Tune – Musical sound	
 2. String - Thread 	
 3. Wind – Fast moving air 	
 Wind – Past moving an Beautiful – Good looking 	
4. Deautiful – Good looking	
*Answer the following questions.	The and the second
Q1. Who made Sundari?	
A1. Bobby made Sundari.	
O2 Whom did Data to 1 C 1 '2	
Q2. Where did Bobby take Sundari?	
A2. Bobby took Sundari to the fair.	ALLALLA S
Q3. Do you like to fly kites?	
A3. Yes, I like to fly kites.	
AS. TOS, THE TO HY KICS.	
	A MAR A De Com
	and and and a
	and and and and

☆ ☆ ☆ ☆ Writing skills :- Essay writing "Uttarayan" ☆ ☆ ☆ 1. Uttarayan is also known as Makarsankranti. ☆ 2. It is an Indian festival. ☆ ☆ 3. It is celebrated on 14th January every year. ☆ 4. We buy colourful kites and threads. ☆ 5. People enjoy this day by flying kites and eating sweets. ☆ ☆ 6. It is also known as Harvest festival. ☆ 7. It is celebrated all over India but by different names as Onam, Pongal, etc. ☆ ☆ ☆ *Draw a picture describing kite flying day and colour it. ☆

☆ ☆

☆

☆

☆ ☆

☆ ☆

☆

☆

☆

☆

☆ ☆

☆

☆

☆

☆ $\stackrel{\frown}{\Delta}$

☆

☆

☆

☆

☆

☆

☆ ☆

☆

☆ ☆

☆

☆

☆

☆

☆

☆

☆ ☆

☆

☆

☆

☆ ☆

☆

☆

☆ ☆

☆

☆

☆

☆

☆

☆

☆

☆

☆

☆ ☆

☆ ☆

☆

☆

☆

Unit – 8 Poem :- A Little Turtle Video link :- <u>https://www.youtube.com/watch?v=HbJsa00XfkA</u>	
*New Vocabulary	A Little Turtle
1. Little	
2. Turtle	I am a little turtle
3. Crawl	I crawl so slow,
4. Slow	l carry my house
5. Carry	Wherever I go.
6. House	When I get tired
7. Tired	l put in my head,
8. Head	My legs and my tail
9. Tail	And I go to bed.
10.Legs	
*Opposite words	

1. slowxfast2. comexgo3. tiredxenergetic4. softxhard5. walkxrun

☆

 $\begin{array}{c} \swarrow & \checkmark & \checkmark & \checkmark & \checkmark \\ \checkmark & \checkmark & \checkmark & \checkmark & \checkmark \\ \end{array}$

 $\begin{array}{c} \swarrow & \checkmark & \checkmark & \checkmark \\ \checkmark & \checkmark & \checkmark & \checkmark \\ \end{array}$

☆

 $\Rightarrow \Rightarrow \Rightarrow \Rightarrow \Rightarrow \Rightarrow$

☆ ☆

☆ ☆

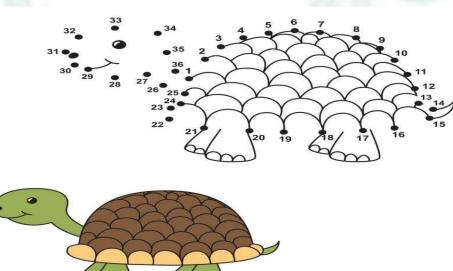
☆

☆

*Answer the following questions.

- Q1. How does a turtle walk?
- A1. A turtle walks slow.
- Q2. What does the turtle carries on his back?
- A2. The turtle carries its house on its back.
- Q3. Where does the turtle go when it is tired?
- A3. The turtle goes inside its shell when it is tired.

*Activity :- Join the dots and colour the picture.



☆

☆

☆

☆

☆

☆ ☆

☆

☆

☆

☆ ☆

☆

☆

 $\cancel{1}{1}$

☆ ☆ ☆ T	☆ ☆
<u>☆</u> U	$\int \mathbf{m} \mathbf{t} = 0$
_	and the Mosquito
 ☆ Video link :- <u>https://www.youtube.com</u> ☆ 	n/watch?v=NmRHAxE2gpc ☆
 ☆ *New Vocabulary ☆ 	
$\stackrel{\bigstar}{\leftarrow}$ 1. Buzzing	
$\scriptstyle \scriptstyle $	
★ 3. Dozing	
4. Mosquito	
$\stackrel{\scriptstyle \bullet}{\star}$ 5. Paw	
★ 6. Struck	
 ☆ 7. Scraped ☆ 0. Dial 	
8. Bleed	LINA (The House a) And (A A A
✤ 9. Quietly	
$\stackrel{\bigstar}{\star}$ 10.Proud	
☆	
*Word meanings	
 ☆ ★ 1. Dozing : Having a light sleep 	
$\stackrel{\text{A}}{\stackrel{\text{A}}{\Rightarrow}} 2. \text{ Scraped : Rubbed}$	
\star 3 Angry: Irritated	
 ☆ 3. Angry . Inflated ☆ 4. Bleed : Blood started coming out 	
☆	allen the start to
☆☆ *Who said to whom.	
\Rightarrow	
 ☆ 1. "Hey! Mosquito ! Go away!" 	
\star A. Figer said to mosquito.	*
 ☆ 2. Why should I go away ? 	
\star A. Mosquito said to tiger.	
\bigstar 3. Don't be so proud, my friend.	
$\stackrel{\bigstar}{\underset{\bigstar}{\overset{\bigstar}{}}}$ A. Mosquito said to tiger.	to One 22 *
* ~*	*
* ~ ~ ~ ~ ~ ~ ~ ~ ~ ~ ~ ~ ~ ~ ~ ~ ~ ~ ~	
	the
	*
*	***********

Writing skills:- Story writing "The Lion and the Mouse"

☆ ☆

☆

☆

☆ ☆ ☆

☆ ☆

☆

☆ $\hat{\mathbf{x}}$ ☆ ☆ ☆

☆

☆

☆ ☆

☆ ☆

☆

☆

☆

☆ ☆

☆

☆

☆

☆

☆ ☆

☆

☆

☆ ☆ ☆

☆

☆ ☆

☆

☆

☆

☆

☆ ☆

☆ ☆ ☆

☆

☆

☆

☆ ☆

☆

 $\hat{\bigstar}$

☆

☆ ☆ ☆


☆ ☆ ☆

☆



A lion was once sleeping in the jungle when a mouse started running up and down his body just for fun. This disturbed the lion's sleep, and he woke up quite angry. He was about to eat the mouse when the mouse desperately requested the lion to set him free. "I promise you, I will be of great help to you someday if you save me." The lion laughed at the mouse's confidence and let him go.One day, a few hunters came into the forest and took the lion with them. They tied him up against a tree. The lion was struggling to get out and started to whimper. Soon, the mouse walked past and noticed the lion in trouble. Quickly, he ran and gnawed on the ropes to set the lion free. Both of them sped off into the jungle.

Moral :- A small act of kindness can go a long way.



*New Vocabulary	
1. Hot	
2. Sky	Clouds
3. Blue	CIUUUS
4. Little	It is hot.
5. More	The sky is blue.
6. Cloud	A little cloud comes looking for you.
7. Rain	More clouds come.
8. Cool	They bring rain.
9. Sing	Sing and dance.
10.Again	It's cool again!
*Rhyming words	
1. rain – train , pain	
2. $sing - ring$, wing	
3. come – some	
4. hot $-$ pot , cot	
5. blue – glue	and an and the state of the
6. cool – fool	Manandar Manana And Manana And Manana And Manana And
*Fill in the blanks.	and a state of the second second
1. The colour of the sky is <u>bl</u>	ue.
 The clouds bring rain. 	
3. We open <u>umbrella</u> when it	rains.
4. A little cloud comes lookin	
5. The colour of the <u>tree</u> is greater $\frac{1}{2}$	
	~ ~ ~ ~ ~
*Activity:- Colour the given pic	

Unit – 9 Prose:- Anandi's Rainbow	
*New Vocabulary	O.P.C.
1. Anandi	
2. Window	
3. Rainbow	b. c. A
4. Flowers	
5. Indigo	RANGER P
6. Leaves	
7. Dreaming	
8. Bright	The state
9. Glory	
*Word meanings	A statement
1. Huge – Very big	
 2. Bright – Giving out light 	
*Answer the following questions.	2 Contractor
Q1. What did Anandi see outside	
her window?	Alle Contraction of the second
A1. Anandi saw a rainbow outside	
her window.	
Q2. What are the colours of the	
rainbow?	
A2. Violet, indigo, blue, green,	
yellow, orange and red.	
Q3. What was there in the garden?	
A3. There were beautiful flowers in the	
garden.	
	AND A COM



☆

☆

☆

☆

 $\begin{array}{c} \swarrow & \checkmark & \checkmark & \checkmark \\ \checkmark & \checkmark & \checkmark & \checkmark \end{array}$

 $\Rightarrow \Rightarrow \Rightarrow$

☆

 $\frac{1}{2}$

☆

☆

☆ ☆

☆

 $\stackrel{\wedge}{\leftarrow}$

 $\stackrel{\wedge}{\leftarrow}$

☆

☆

☆ ☆ ☆

☆

☆